



EMA TRAINING GUIDE

Background

This platform allows EMAs and clinic administrators to participate in training videos and assessments that are required for all RACs.

Instructions

- 1. In your web browser, go to courses.albertaboneandjoint.com
- 2. Click on "Sign In".

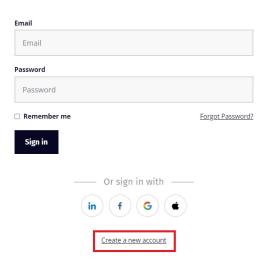


3. Click "Create a new account" at the bottom of the page.



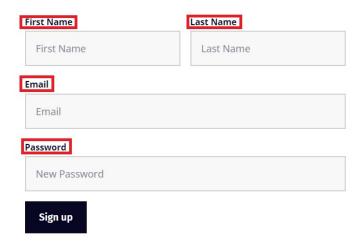


Welcome Back!



4. Enter in your name, email address, and create a password.

Create a new account



5. Once you have signed in, click on your name at the top right-hand corner and click on "My Account".







BACK TO HOME

FAQ

MY DASHBOARD



Welcome to the Orientation Program

The **Rapid Access Clinic orientation and certification program** equips clinicians and administrators with knowledge about the core principles that underlie the Rapid Access model of care.

Sign up for a new account to access courses

✓ Complete your required course for shoulder, soft tissue knee, or spine conditions

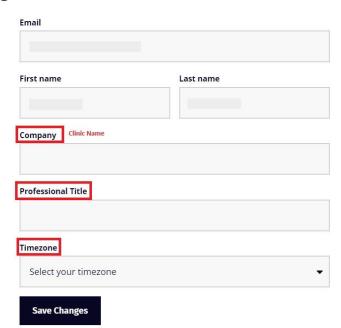
Inform your clinic when your training is completed.

6. Fill out the remaining information in "Edit Profile".



Edit Profile

UPLOAD NEW IMAGE







7. Click on "Back to Home" and start your modules based on the continuum you practice (knee, spine, shoulder, etc.)





FAQ

MY DASHBOARD

- 8. Each module has various readings, videos, and quizzes you need to complete to get your certificate of completion.
- 9. Once a module is completed, a certificate of completion will be emailed to you. The certificates will also be available in the "My Account" tab under "Certificates".
- 10. Forward the email certificate to your Clinic Director.